# Solar Irradiance of the Earth's Atmosphere

Sultana N. Nahar

Department of Astronomy, The Ohio State University, Columbus, OH 43210, USA nahar@astronomy.ohio-state.edu

**Summary.** The sun is the primary driver of terrestrial atmospheric phenomena and energy source for the earth. It emits radiation over a large energy band and ejects highly energetic plasma fluxes of charged particles in to space. The sun is an active star that (i) goes through a 12-year maximum-minimum emission cycle, (ii) has huge, non-periodic eruptions in solar flares and coronal mass ejections, and (iii) has nearly equipartition of energy between particle and radiation fluxes. Variations in these emissions interact with all atmospheric layers down to the earth surface. The precise nature of these interactions can be examined through the microscopic physics at atomic and molecular levels for illustration of the physical and chemical processes, and their impacts on to macroscopic problems such as global climate change and more localized manifestations such as the atmospheric brown cloud (ABC) prominent in Asia. I will describe some of these calculations for elemental and molecular species such as carbon, nitrogen, oxygen, sulfur and their compounds. While the visible and near-infrared solar radiation penetrate through, more energetic components in the ultraviolet (UV) and the X-ray are absorbed by the upper layers of the atmosphere and thus provide protecting shields for the earth inhabitants. The earth has been maintaining a fine energy balance of solar radiation entering the earth by radiating the same amount in to the space. The greenhouse effect which is the trapping of radiation energy and reflecting back near earth' surface by atmospheric gases in an energy cycle to maintain the average earth surface temperature at 14°C is a part of the balance. However, for the last over a hundred years, the balance is being perturbed due to change in atmospheric compositions and percentage of concentrations of greenhouse gases. More energy is being trapped than released leading to global warming and climate change. Depletion of ozone has created holes for harmful radiation to reach earth's surface.

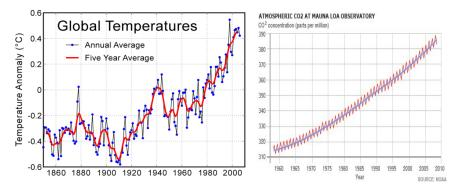
Current atmospheric models lack accurate parameters for atomic and molecular processes and hence provide predictions which may have large uncertainties. We plan to explore the sensitivity of numerical simulations to accurately predict the response of the earth's atmosphere to changes in elemental and molecular composition. For example, what is the effect of including new high-accuracy photoionization rates and radiative transition in C, N, O, H2O, etc. in climate models? How do temporal-spatial and temperature-density dependencies of fundamental physical and chemical parameters and rates affect the absorption of solar radiation by the ABC? These studies should lead to an improved understanding of global warming and climate change processes, and answers to these questions.

Acknowledgements: Partially supported by a NASA APRA grant.

## **1** Global Warming

The earth is our home planet and sun is an integral part of our lives. The sun is responsible for virtually all energy that reaches the earth's surface and interaction of solar radiation with atmospheric gases establishes the atmospheric temperature. The atmosphere contains number of component gases: 78.08% nitrogen (N2), 20.95% oxygen (O2), 0.93% argon, 0.038% carbon dioxide (CO2) and some other traces. About 1% could be water vapor varying with climate. These gases have maintained a constant average earth temperature by a natural balance as they radiate out the same amount of energy as that coming in. Any change in the concentration of particular gases in the atmosphere can prevent heat from being radiated out into space and upset this fine balance. The atmospheric gases which are able to absorb and trap in energy in a recycle to heat up the earth are known as the greenhouse gases. The natural constituent greenhouse gases are water vapor, which causes about 36-70% of the of the heating, carbon dioxide (CO2) about 9-26%, methane (CH4) about 4-9%, and ozone about 37%.

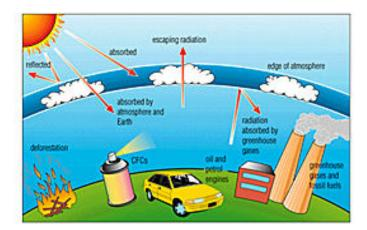
Over the last hundred years, the earth is seen going through a climate change, that is, changes in its weather systems, rainfall and temperatures. The average temperature of the earth's near-surface air and oceans has increased by  $0.74 \pm 0.18$  C  $(1.33 \pm 0.32$  F) (left panel of Fig. 1) during last 150 years ending in 2005. Recent measurements indicate that the earth is presently absorbing  $0.85 \pm 0.15$  W/m2 more than it emits into space. These changes can be caused naturally either, as a result of changes in the way oceans and the atmosphere interact, or from changes in the amount of energy received from the sun. However, atmospheric concentrations of



**Fig. 1.** Left: Global temperature has gone up by almost 3/4th of a Celcius over the last 150 years (ipcc-wg1.ucar.edu/wg1/Report/AR4WG1\_Print\_SPM.pdf). Right: CO2 in the atmosphere has been rising steadyly in recent years (www.grida.no/climate/ipcc\_tar/wg1/123.htm)

various greenhouse gases have been increasing slowly over the years and are believed to causing global warming. These concentrations are considerably higher than at any time during the last 650,000 years, the period for which reliable data has been extracted from ice cores. Concentration of greenhouse gas CO2 has seen a steady rise (right panel of Fig. 1). Currently about 6.5 billion tonnes of carbon dioxide are emitted globally each year, mostly through burning fossil fuel such as, coal, oil and gas by industries and domestic transportations, and through land use by deforestation and agricultural processes. The Intergovernmental Panel on Climate Change (IPCC) Special Report on Emissions Scenarios predicts that this increment in atmosphere may lead to from 541 to 970 ppm by the year 2100.

The increased concentrations of greenhouse gases are by human activities since the industrial revolution (see illustrative Fig. 2). They are for carbon dioxide +35% since 1700, methane +150% and nitrous oxide +20%. Other greenhouse gases also on the rise, such as, aerosol gases like hydroflourocarbons (HFC), chloroflorocarbon (CFC). The conclusion of IPCC research indicated that most of the temperature increase since the mid-twentieth century is due to the increase in these anthropogenic gases. However, increase of CO2 is believed to be the main gas accountable for global warming. Present technology can not prevent the release of carbon dioxide, although there are some that reduce the amount of gas being released.



**Fig. 2.** Increase of methane, nitrous oxide, CFC, and aerosol gases like hydroflourocarbons, and mostly carbon dioxide emissions are the contributor to global warming.

Global warming is heating up the earth's surface, oceans and atmosphere and causing devastating damages for the earth habitants. A rise in temperature of just one or two degrees will result in changing weather patterns and lead to increased flooding, desertification, crop failures, freshwater shortages, increase of salinity in inland water, and storms. Already the polar snow caps are retreating and sea levels are rising. United Nations Environment Programme has shown that glaciers melting has more than doubled in places. Some of the biggest losses have occurred in the Alps and Pyrenees mountain ranges in Europe. Estimates for 2006 indicate shrinkage of 1.4 metres of 'water equivalent' compared to half a metre in 2005 (top panel

of Fig. 3). A huge Antarctic ice sheet, 160 squared mile piece which is more than seven times the size of Manhattan, of the Wilkins ice shelf collapsed in to the ocean near the end of February 2008 (found from satellite image, bottom panel of Fig. 3). The piece had been attached to Antarctica for hundreds, or maybe even 1500 years. Sea level is rising by 0.8mm/year. IPCC estimates from its research from around



**Fig. 3.** Top: Comparison of earlier and present pictures of a glacier loss in the Alps and Pyrenees mountain ranges in Europe Bottom: Antarctic ice sheet, seven times the size of Manhattan, fall into ocean (satellite picture, February 2006).

100 glaciers that the rise may be over 20 cm by 2100 where the increase in 1-23 cm will be due to glacier melt alone. Its data shows significant shrinkage taking place in European countries including Austria, Norway, Sweden, Italy, Spain and Switzerland. The overall headline figures from the IPCC expect global sea levels to rise by between 11 and 88 cm this century, and to rise further after that. These are figures based on computer modelling.

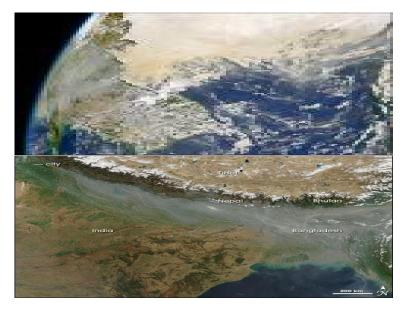
Solar radiation has important effect on ozone, O3, the molecule with three oxygen atoms, in atmosphere. Ozone is very rare in our atmosphere, averaging about three molecules for every 10 million air molecules. In spite of this small amount, O3 plays a vital role in the atmosphere. O3 molecules in the upper atmosphere (stratosphere) and the lower atmosphere (troposphere) are chemically identical, but play different roles in the atmosphere and effects on earth habitants. Stratospheric ozone (often referred to as "good ozone") plays a beneficial role by absorbing most of the biologically damaging ultraviolet, called UV-B, sunlight. Without the filtering action of the ozone layer, more UV-B would penetrate the atmosphere and would reach the earth's surface. The absorption of ultraviolet radiation by ozone creates a source of heat and is the reason for temperature rise as one goes to higher altitudes. Ozone thus plays a key role in the temperature structure of the earth's atmosphere. On the other hand, surface-level tropospheric ozone (often called "bad ozone") has destructive nature. It reacts strongly with other molecules and high levels of ozone are toxic to living systems when comes in to direct contact. Studies show harmful effects of ozone on crop production, forest growth, and human health.

Concerned has been raised as ground-based and satellite-borne instruments measurement showed decreasing amount of stratospheric ozone while increment of tropospheric ozone. Over some parts of Antarctica, up to 60% of the total overhead amount of ozone, the column ozone, is depleted during Antarctic spring (September-November). This phenomenon is known as the Antarctic ozone hole. In the Arctic polar regions, similar processes occur that have also led to significant chemical depletion of the column ozone during late winter and spring in 7 out of the last 11 years. Smaller, but still significant, stratospheric decreases have been seen at other, more-populated regions of the earth. Increases in surface UV-B radiation have been observed in association with local decreases in stratospheric ozone. On the contrary, near-surface ozone is causing, especially in many cities, problem as a key component of photochemical "smog".

The scientific evidence from study by international research community has shown that human-produced chemicals are responsible for the observed depletions of the ozone layer. The ozone-depleting compounds, such as carbon tetrachloride, methyl chloroform which are commonly known as halocarbons, contain various combinations of the chemical elements chlorine, fluorine, bromine, carbon, and hydrogen. The other compound, known as chlorofluorocarbon contain only chlorine, fluorine, and carbon. These are human-produced gases used in many applications, such as, refrigeration, air conditioning, foam blowing, cleaning of electronics components, and as solvents. Another compounds of human-produced halocarbons is the halons, contain carbon, bromine, fluorine, and (in some cases) chlorine and have been mainly used as fire extinguishants. On usage, these float up in the atmosphere to stratosphere and break down ozone to oxygen.

#### 1.1 ATMOSPHERIC BROWN CLOUDS (ABC)

Recently another problem which is worsening the climate has become of much concern. It is the atmospheric brown cloud (ABC) more pronounced in Asia - especially China, Arabian Peninsula, India, Bangladesh, Korea, Japan etc enhancing the global warming in the region. ABC is the thick haze formed in humid condition and usually in winter when the monsoon is with no rainfall to wash the pollution. The ingredients are airborne particles and pollution due to coal powered industrial soot, biomass burning, vehicle emissions, burning of woods, dung, and crops. This pollution layer was observed during the Indian Ocean Experiment (INODEX) intensive field observation in 1999. Subsequently the United Nations Environment Programme (UNEP) supported a project called ABC. The brown cloud that hangs over southern Asia (top panel of Fig. 4) could precipitate an environmental disaster that could affect billions of people. A recent CSIRO study found that the Asian brown cloud is also affect-



**Fig. 4.** Top: Atmospheric brown cloud (ABC), the thick haze caused by pollution that hangs over southern Asia, is believed to melting Himalayan glaciers (hydrogencommerce.com/images/AsianBrownClouda.jpg). Bottom: ABC over northern India, Bangladesh is enhancing the global warming in the region and affecting the monsoons and rice harvest (www.newscientist.com, Dec 4, 2006).

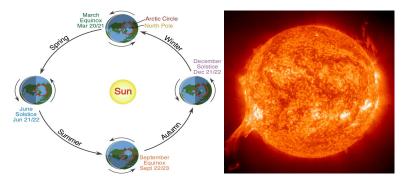
ing rainfall in Australia. A new study shows that getting rid of it could actually help increase the rice harvests in the subcontinent.

ABC reduces sunlight, by about 20% since 1970s, by reflecting part of it back into space. This cools the surface and thus reduces the evaporation and causes less monsoon rainfall. It also absorbs the sunlight and thus raises solar atmospheric heating. Model suggests 50% temperature raised in the area is due to ABC [1] and is believed to melting the Himalayan glaciers. However, it included the data for solar heating with uncertainty of about four-folds.

# 2 Solar irradiation of the earth

Study of interaction of sunlight with atmospheric gases is an integral part of understanding global warming and future predictions. The sun brightens up and warms up the day as the earth spins everyday and causes seasons as the earth moves along the orbit around it (left panel of Fig. 5). The earth is much smaller than the sun, its radius being 110 times smaller than that of the sun and only a small fraction of solar emission irradiates the earth. The sun, is however, an "unQuiet" star. During active period of its cycle of 11 years of maximum and minimum activities, it erupts with explosions that eject large amount of particles and radiation in to space which can

#### Solar Irradiance of the Earth's Atmosphere



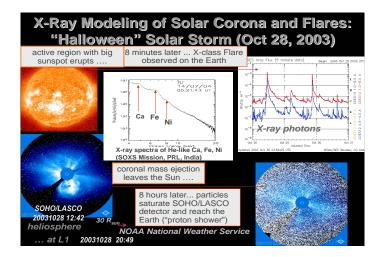
**Fig. 5.** Left: Annual change in the position of the earth in its revolution around the Sun (www.physicalgeography.net/fundamentals/6h.html). Right: The solar eruption, observed by SOHO/NASA on July 1, 2002, to solar flares. The white active regions are loops of magnetic fields trapping hot gas inside.

affect the earth. A typical solar flare is much larger than the earth. Sun's picture in Fig. 5 (right panel), observed by the space observatory SOHO, shows white active regions and solar flares on the surface.

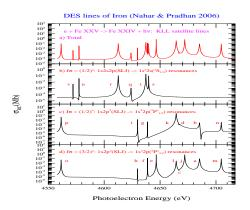
Features in solar activities are being elucidated through multi-wavelength spectroscopy using observations by space based satellites, such as, SOHO, Chanda and detailed theoretical atomic and moleculare calculations. The "Halloween" solar storm, shown in a number of panels in Fig. 6, that occured on October 28, 2003, was well documented by space observatories Chandra and SOHO. Sun's active spots were detected (top left panel). SOHO mass detector, LASCO, detected large coronal mass ejection (panel on lower left) around the sun (covered at the center by the detector). Eight hours later the detector was swarmed by the solar ejected particles, proton shower (lower right). Emission of X-rays in several KeV energy range peaked in the radiation spectrum of solar flares (e.g. detection by satellite SOXS, upper right) and the emission bumps are found to be by He-like Ca, Fe, and Ni (upper center).

Solar X-ray emissions correspond to dielectronic satellite (DES) lines that form when an electron colliding with a two-electron He-like ion forms an excited 3electron system. Two electrons are in excited levels which is known as a doubly excited autoionizing state. This autoionizing state decays quickly by giving out a photon, which forms a DES line, leading to a stable bound state. Fig. 7 shows theoretical spectrum of the first complete set (known as KLL) of DES lines of He-like iron ion, Fe XXV [2]. There are in total 22 such lines, including overlapped ones, in the set. Study of DES lines provides various diagpostics, such as, temperature, density, chemical abundances of the plasmas surrounding the sun.

Material, such as, electrons, protons, and heavy ions ejected out in to space by the explosions are dangerous as these can damage tissue, break strands of DNA, and lead to diseases like cancer. The powerful electromagnetic pulses also can affect satellites and communications and can even disrupt electrical service over long distances. However, earth holds protective shields around it (Fig. 8). Its magnetic field channels these particles around the earth, funneling some of it to the poles to produce



**Fig. 6.** "Halloween" solar storm observed by Chandra and SOHO of NASA on October 28, 2003. See text for explanation. (Courtesy: Judith Lean, NRL)

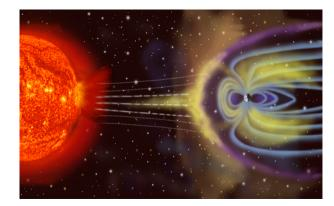


**Fig. 7.** Theoretical study of DES lines, cross sections versus electron energy, seen in solar spectrum [2]. The top panel shows the spectrum that can be observed while the bottom panels identify the component lines, including the overlapped ones, of the total spectrum.

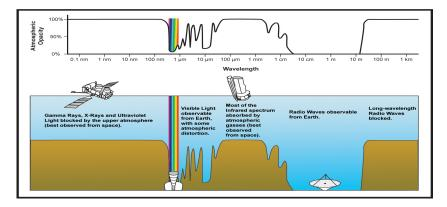
the most commonly noticed effect, the glowing auroras. The upper layers of earth's atmosphere deflect and block part of radiation, e.g. ozone in stratosphere blocks most of ultraviolet, X-rays, Gamma rays and the lower atmosphere scatters and burns part of the incoming particles.

While earth's atmosphere blocks most of the harmful radiation, it lets visible light, most radio waves, and small wavelength ranges of infrared light through making it possible to study the universe with ground-based telescopes in these wavelengths. Fig. 9 shows the spectrum of atmospheric opacity which gives the measure

9



**Fig. 8.** The magnetic field lines (light blue) originating from the earth, the small object at the center, act as invisible shield to repel, capture, scatter out the dangerous emission accelerated by the solar explosions. Various layers of the atmosphere protect the earth from large number of particles and harmful radiation (NASA).

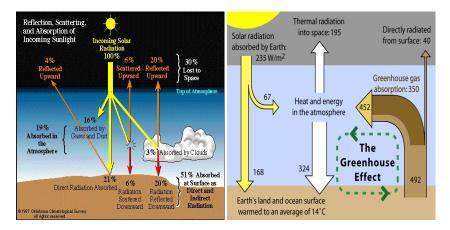


**Fig. 9.** Top: Atmospheric opacity spectrum showing wavelengths ranges of radiation that are blocked by atmosphere due to higher opacity and that reaching the earth due to lower opacity. Bottom: Opacity determines usage of space and ground based telescopes to study the universe. (www.ipac.caltech.edu/Outreach/Edu)

of radiation transport. Less opacity means more radiation can pass through. Most of the infrared light coming to earth is absorbed by water vapor and carbon dioxide in the earth's atmosphere. Observations of astronomical objects with blocked radiation are carried out by space-based telescopes. In Fig. 9 the lower figure shows space and ground-based telescopes used to study the universe.

## 3 Solar energy distribution and greenhouse effect

Of the total solar radiation reaching the earth, 30% is reflected back to space (6% by air, 20% by clouds, and 4% by the surface of the earth), 19% is absorbed by atmosphere (16% by atmospheric gases, 3% by clouds) and 51% is absorption by the earth surface (left panel of Fig. 10). 51% energy absorbed by earth surface is reradiated to the atmosphere (21% in infrared emission + 7% in sensible heat flux + 23% in latent heat flux). The atmosphere absorbs this 51% of longwave infrared radiation plus the original 19% of shortwave radiation it absorbed directly from the sun, and then reradiates the total 70% back to space (6% radiated directly and 64% radiated from clouds and atmosphere). Hence, a stable relation is maintained between atmospheric thermal structure and solar radiation.



**Fig. 10.** Left: The distribution of solar energy reaching the earth (courtesy: Manitoba Energy, Science & Technology, Climate Change Branch). Right: Breakdown energies for greenhouse effect and energy balance (courtesy: IPCC Fourth Assessment Report).

The right panel of Fig. 10 gives numerical schematic diagram of the flows of energy among outer space, the atmosphere, and the earth's surface. It also shows how these flows combine to trap heat near the surface and create the greenhouse effect. Direct overhead sunlight at the top of the atmosphere provides 1366 W/m2. Due to geometric effects and reflective surfaces only 235 W/m2 is absorbed, 67 W/m2 by air and 168 W/m2 by land and water. Earth's surface temperature is raised to -18 C by 168 W/m2. However, a number of atmospheric gases absorb the outgoing and reflected radiation, and thus trapping more radiation in the atmosphere and reflecting it back to the lower layers of the atmosphere closer to the surface raises the earth's temperature. Atmospheric gases absorb 452 W/m2 thermal infrared radiation emitted by the earth's surface. Of the total enery 519 W/m2 (=67+452) it delivers 324 W/m2 (62%) back to earth and transmits the rest 195 W/m2 (38%) to space. The total energy of 492 W/m2 (168 from sunlight + 324 from atmosphere) raises earth surface

temperature to +14 C. The process by which energy is recycled in the atmosphere to warm the earth's surface is known as the greenhouse effect and is an essential piece of earth's climate. It allows the planet to be habitable and maintain abundant liquid water.

# 4 Atomic and molecular processes of photo-absorption, photon emission, and atmospheric opacity

The macroscopic phenomena due to solar irradiance of the earth are related to a number of atomic and molecular processes involving light and the atmospheric gases which absorb and emit radiation at different wavelengths, that is, of defferent energy photons.

Followings are the processes of absorption and emission of a photon, hv where v is the photon frequecy and h is a constant, with an atomic or molecular species,  $X^{+Z}$  of charge Z. The charge can increase with loss and decrease with gain of an electron.

1. Photoexcitation - where an electron in an atomic or molecular system,  $X^{+Z}$ , *absorbs* the photon and jumps to a higher excited level while remaining in the atomic or molecular system:

$$X^{+Z} + h\nu \rightarrow X^{+Z*}$$

The asterisk (\*) denotes an excited state.

2. De-excitation (inverse of excitation) - where an electron in an excited atomic or molecular state gives out energy in the form of a photon and drops down to the ground level:

$$X^{+Z*} + \rightarrow X^{+Z} + hv$$

3. Photoionization/ photo-dissociation/ photo-electric effect - where an electron absorbs a photon and exits out of the atom/molecule:

$$X^{+Z} + h\nu \rightarrow X^{+Z+1} + e$$

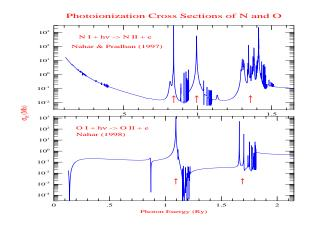
4. Electron-ion recombination (inverse of photoionization) - where a free electron gives out its energy as a photon and combines to an ion

$$X^{+Z+1} + e \rightarrow X^{+Z+1} + hv$$

5. Collisional excitation - where an atom or a molecules goes to an excited by the impact of a free electron, and decays down by giving out a photon.

$$X^{+Z} + e \rightarrow X^{+Z*} + e'$$

The first two processes are confined to the atomic system and hence emit or absorb photons of particular energy relating to quantized atomic levels. They produce only lines in the spectrum. However, the rest three processes show charateristic features over a range of energies of the interacting electron. Study of these features in



**Fig. 11.** Photoionization cross sections ( $\sigma_{PI}$ ) of oxygen and nitrogen [3, 4]. At energies (pointed by arrows) the resonance peaks indicate enhancement of ionization of the atom by orders of magnitude.

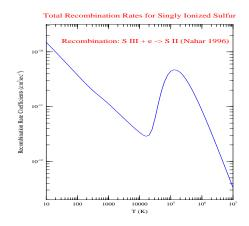
photoionization cross sections are crucial for any precise modeling. Sun's ultraviolet radiation breaks down O2 and N2 molecules to atoms, and then photo-ionize them in ionosphere. Fig. 11 shows photoionization (PI) features of oxygen and nitrogen atoms with photon energy in unit of Ry (1 Ry=13.6 eV) [3, 4]. As seen in Fig. 11, the ionization is not smooth with energy, but goes through resonances at different energies. The resonant peaks indicate enhancement of ionization at particular energies.

Fig. 12 illustrates the charateristic patterns for electron combining with a doubly ionized (two electrons stripped off) sulfur forming a singly ionized sulfur [5]. At low temperature the recombination rate is very high and it goes down with higher temperature due to less time for the energetic electron to combine. However, when the temperature is high enough to form resonant states, the recombination increases to a peak which is followed by a smooth decay.

Due to various processes between the gases and sunlight, earth's atmospheric opacity spectrum shows various windows of radiation transmission reaching earth (Fig. 19). For example, (i) oxygen molecules, O3 and O2, and atomic oxygen (O) absorb ultraviolet radiation, (ii) water and oxygen absorb some radio frequencies, (iii) carbon dioxide aborb some infrarad frequencies, Determination of atmospheric opacity, which provides the measures on the radiation transfer, depends on the above processes. For example, monochromatic opacity (for a particular photon frequency),  $\kappa_v$ , depends on photo-excitation quantity,  $f_{ij}$ , oscillator strength for transition from level *i* to level *j*,

$$\kappa_{v}(\mathbf{i} \rightarrow \mathbf{j}) = \left[rac{\pi e^{2}}{mc}
ight] \mathbf{N}_{\mathbf{i}} \mathbf{f}_{\mathbf{i}\mathbf{j}} \phi_{v}$$

where  $N_i$  = ion density in state i,  $\phi_V$  is a profile factor, and rest are constants, and on photoionization cross sections,  $\sigma_{PI}$ ,



**Fig. 12.** Total recombination rate for singly ionized sulfur, S II, from doubly ionized sulfur S III [5]. The recombination rates shows that starting high at very low temperature it decreases until at a higher temperature where it peaks due to resonances in the process.

## $\kappa_{v} = N_{i}\sigma_{PI}(v)$

The total opacity depends on interaction of radiation with all atoms and molecules in the atmosphere. Complete atmospheric modeling will require opacities and parameters of all other processes. Under two international projects for precise understanding of astronomical objects, the Opacity Project [6] and the Iron Project [7], involving collaborators from the US (Ohio State U, NASA-Goddard, Rollins), U.K., France, Germany, Belgium, Venezuela, Canada, detailed study have been carrying out for all the radiative and collisional processes described above using ab initio close coupling R-matrix method. Large amount of accurate atomic data for many atoms and ions from hydrogen to nickel are available through databases: TOPbase, TIPbase at CDS (France) at http://vizier.u-strasbg.fr/topbase/topbase.html, Ohio Supercomouter Center at http://opacities.osc.edu, NORAD at www.astronomy.ohio-state.edu/~nahar/nahar\_radiativeatomicdata/index.html These resources can be used for atmospheric modelings.

Fig. 13 shows detailed solar absorption spectrum as observed from the earth (calculated by R. Kurucz) where lines correspond to various photons absorptions. The spectrum, starting from the beginning of the top panel, shows many closely lying lines indicating that UV is absorbed highly, next optical lines (blue to red) are less dense meaning less absorption. Yellow is absorbed minimun (reason for the Sun to look yellow). Absorption lines intensity increases again (bottom panel) in the infrared range which is due to absorption mostly by water. The best calculations for H<sub>2</sub>O opacity in atmoshpere was obtained using over 800 M transitions among energy levels.

With changed atmospheric composition, the spectrum will change. It may be noted that while some bands are saturated (i.e. 100% of radiation in that band is

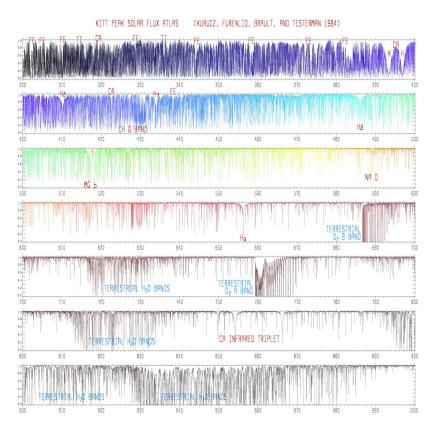


Fig. 13. Calculated detailed spectrum of solar opacity as can be observed from the earth's surface. (R. Kurucz, kurucz.harvard.edu/sun/fluxatlas/)

absorbed) in the earlier model, further increases in greenhouse gas concentrations expect to have effect on that band. The additional greenhouse gases will cause the radiation to be captured closer to the earth's surface and increase temperature. However rather than doubling as concentrations double, the overall effect proceeds only by small increments giving rise to a logarithmic progression rather than a linear one. Detailed and accurate study of atmospheric opacities will provide radiation transfer with changed components, solar heating of the earth, and more precise predictions and speculations of the global warming and climate change. Such calculations will require high-performance large-scale atomic and molecular calculations which may be carried out at the Ohio Supercomputer Center.

NASA along with other countries, Europe and Japan, plans launching a number of satellites to study the atmosphere affecting the global temperature. Nasa's Orbiting Carbon Observatory (OCO) (Fig. 14) will in orbit soon to pinpoint the key locations on the earth's surface where CO2 is being emitted and absorbed. It will measure precisely using a spectrometer the sunlight reflected off the earth's surface into its constituent colors, and then analyses the spectrum to determine how much carbon dioxide and molecular oxygen are present. OCO will join a fleet of other satellites - known as the A-Train - which carry a range of instrumentations to give a rounded picture of earth's atmospheric and water systems.



**Fig. 14.** 'CO2 hunter' - which is set to launch a satellite orbiting carbon observatory (OCO) that can map in detail where carbon dioxide is in the atmosphere. (NASA image)

# **5** Conclusion

- 1. Sun is the main source of our energy and is keeping us in living conditions by its radiatioon by establishing a thermal structure in the atmosphere.
- 2. Atmosphere is the protecting envelope around us and hence its natural consistensies are to be maintained
- 3. However, imbalance in solar energy distribution is causing global warming by greenhouse effect, CFCs are depleting earth's ozone layer Greenhouse gases have absorption peaks in the infrared radiation. These are mainly water vapor, carbon dioxide, methane, nitrous oxide Absorption by the atmosphere has changed the spectrum of radiation received at the earth surface
- 4. The relation between solar radiation and earth's atmosphere need to be understood through atomic and molecular processes and is an inherent to atmospheric modelings
- 5. Numerical simulation of solar irradiation of earth's atmosphere requires complex quantum-mechanical calculations for atomic and molecular processes using high-performace computing
- 6. Large amount of atomic parameters for radiative processes in atmosphere is available; however, more data for especially for molecules are needed
- 7. A consorted MULTI-DISCIPLINARY effort is extremely crucial to solve the problem of global warming and protect our home planet.

- 16 Sultana N. Nahar
- PLAN: Calculation of accurate solar opacities and heating for atmospheric modeling

## References

- 1. Ramanathan V., M.V. Ramana, G. Roberts, D. Kim, C.E. Corrigan, C.E. Chung & D. Winker, Nature, 448, 575-578 (2007)
- 2. Nahar, S.N. & Pradhan, A.K., Phys. Rev. A 73, 062718-1 (2006)
- 3. Nahar, S.N. & Pradhan, A.K. Astrophys. J. Suppl. 111, 339-355 (1997)
- 4. Nahar, S.N., Phys. Rev. A 58, 3766 (1998)
- 5. Nahar, S.N., Astrophys. J. Suppl. 106, 213-214 (1996)
- 6. *The Opacity Project vols 1 & 2*, compiled by the Opacity Project Team: Institute of Physics, London UK 1995 and 1996 (OP)
- 7. Hummer D.G., Berrington K.A., Eissner W., Pradhan A.K, Saraph H.E., Tully J.A., 1993, A&A, 279, 298 (IP)